

Bulb & Capillary Thermostats

Thermostat Wiring Diagrams

Thermostat Style A (Single Pole-Single Throw)

Typical circuit when voltage and/or line current does not exceed thermostat ratings

Fused Thermostat
Disconnect Open On Rise

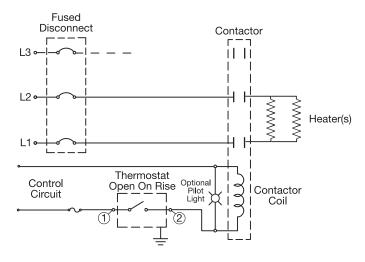
L2 Open On Rise

Open On Rise

Pilot Light

Heater

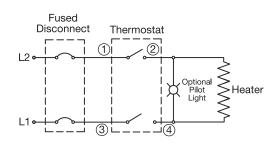
1Ø or 3Ø circuit if line voltage and/or current exceeds thermostat rating

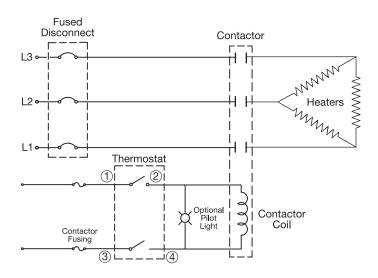


Thermostat Style B (Double Pole-Single Throw)

Typical circuit when voltage and/or line current does not exceed thermostat ratings

1Ø or 3Ø circuit if line voltage and/or current exceeds thermostat rating





Stock Thermostat Kits

Double-Pole Thermostat Kits include the following components:

Kit Number TSTR-1008 with Style B Thermostat

TST-110-103	Thermostat with 100 to 550°F Range
TST-104-104	Knob
EHD-109-103	Pilot lamp
TST-111-101	Bezel

Tall Halliber	TOTAL TOOC WILL CLYIC D THE INCOME
TST-110-102	Thermostat with 60 to 250°F Range
TST-104-103	Knob
EHD-109-103	Pilot lamp
TST-111-101	Bezel



Note: Double-Pole Thermostat Kits can also be installed separately from the heater in housing HSGR-1004 shown on page 11-9.