Temperature Controllers

Contactors



IEC Style Enclosed Contactors - 3 pole, 25A to 100A

Design Features

- * Regular and alternate coil termination locations
- * Contactors supplied with auxillary contacts as standard
- * Mounting DIN rail or back panel
- * Coil Voltage Limits: Pick up 85% to 110% Drop-out - 30% to 60%
- * Operating Time: Closing 12 to 22 mSec Opening - 4 to 19 mSec



3-Pole, 25 & 40 Amp

Maximum Voltage: 690 VAC 2.89 x 1.77 x 3.39" / 73.5 x 45 x 86 mm (H x W x D)

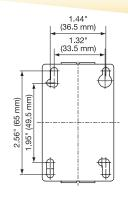
- * Contactors listed have screw clamp wiring terminals
- * Approvals: UL, cUL, CE
- * Auxiliary Switch Rating: 120VAC/6A, 240VAC/3A

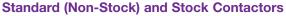


3-Pole, 70 & 100 Amp

Maximum Voltage: 690VAC 4.17 x 3.11 x 4.80" / 106 x 79 x 122 mm (H x W x D)

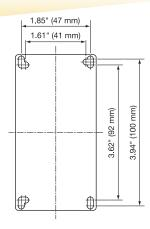
MOUNTING DIMENSIONS





Stock Items Are Shown In RED

Stock Items Are Shown in NLD				
Resistive Amperage	Coil Voltage	Auxiliary Contacts	Carlo Gavassi Part Number	TEMPCO Part Number
25	24 VAC	1-NO, 1-NC	CC12SA24	RLM30001
25	120 VAC	1-NO, 1-NC	CC12SA120	RLM30002
25	220 VAC	1-NO, 1-NC	CC12SA220	RLM30003
40	24 VAC	1-NO, 1-NC	CC22SA24	RLM30004
40	120 VAC	1-NO, 1-NC	CC22SA120	RLM30005
40	220 VAC	1-NO, 1-NC	CC22SA220	RLM30006
70	24 VAC	2-NO, 2-NC	CC50SA24	RLM30007
70	120 VAC	2-NO, 2-NC	CC50SA120	RLM30008
70	220 VAC	2-NO, 2-NC	CC50SA220	RLM30009
100	24 VAC	2-NO, 2-NC	CC65SA24	RLM30010
100	120 VAC	2-NO, 2-NC	CC65SA120	RLM30011
100	220 VAC	2-NO, 2-NC	CC65SA220	RLM30012



Ordering Information

Order by Part Number.

Standard lead time is stock to 2 weeks.

WARNING: Cancer and Reproductive Harm - www.P65Warnings.ca.gov.